

CSWR – Texas Utility Operating Company Flag Creek Ranch PWS ID: TX1500112

ATTENTION: Landlords and Apartment Owners

Please share a copy of this notice with your tenants. It includes important information about their drinking water quality.



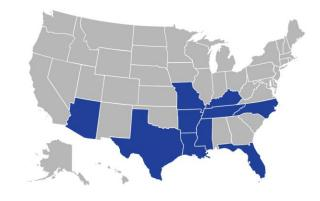


Table of Contents

- 03 About Us
- 04 About Your DrinkingWater Supply
- **05** Definition of Terms
- **06** Sources of Contaminants
- **07** Water Quality Results
- **08** Notices of Violation
- 09 Lead
- 10 How to Participate

What is a Consumer Confidence Report (CCR)?

We proudly present our Annual Water Quality Report, also referred to as a CCR. CCRs provide customers with important information regarding the quality of their drinking water. They let customers know what contaminants, if any, were detected in their drinking water, as well as associated potential health effects. We are pleased to report the results of the laboratory testing of your drinking water during the calendar year of 2021. For your information, we have compiled a list of tables showing the testing of your drinking water during 2021.

About Us

Central States Water Resources is transforming how water utilities work by using technology and innovation to quickly assess and invest in reliable infrastructure that meets or exceeds stringent state and federal safety standards, ensuring all communities across the U.S. have access to safe, clean and reliable water resources while protecting the aquifers, lakes, rivers and streams that are essential to our world.

Our Mission:

Central States Water Resources is working to bring safe, reliable, and environmentally responsible water resources to every community in the U.S. This report contains important information about the source and quality of your drinking water. If you would like a paper copy of the 2021 Report mailed to your home, please call (866)-301-7725

Este informe contiene information importante sobre la fuente y la calidad de su agua potable. Si desea recibir una copia escrita del informe annual de la calidad del agua del 2021 ens su casa, llame al numero de telefono (866)-301-7725

About Your Drinking Water Supply

WHERE YOUR WATER COMES FROM

Water Source: Groundwater

Source Water Assessment: TCEO completed an assessment of your source water, and results indicate that some of our sources are susceptible to certain contaminants. The sampling requirements for your water system are based on this susceptibility and previous sample data. Any detections of these contaminants will be found in this Consumer Confidence Report.

Disinfection Treatment: The water supplied to you is treated with chlorine to maintain water quality in the distribution system.

In order to ensure that tap water is safe to drink, EPA prescribes regulations which limit the amount of certain contaminants in water provided by public water systems. FDA regulations establish limits for contaminants in bottled water which must provide the same protection for public health.

Drinking water, including bottled water, may reasonably be expected to contain at least small amounts of some contaminants. The presence of contaminants does not necessarily indicate that water poses a health risk. More information about contaminants and potential health effects can be obtained by calling the Environmental Protection Agency's Safe Drinking Water Hotline (800-426-4791).

Definition of Terms

Action Level (AL): The concentration of a contaminant, which, if exceeded, triggers treatment or other requirements, that a water system must follow.

Maximum Contaminant Level Goal (MCLG): The level of a contaminant in drinking water below which there is no known or expected risk to health. MCLGs allow for a margin of safety.

Maximum Contaminant Leve (MCL): The highest level of a contaminant that is allowed in drinking water MCLs are set as close to the MCLGs as feasible using the best available treatment technology.

Maximum Residual Disinfectant Level Goal (MRDLG): The level of a drinking water disinfectant below which there is no known or expected risk to health. MRDLGs do not reflect the benefits of the use of disinfectants to control microbial contaminants.

Maximum Residual Disinfectant Level (MRDL): the highest level of a disinfectant allowed in drinking water. There is convincing evidence that addition of a disinfectant is necessary for control of microbial contaminants.

Nephelometric Units (NTU): Measure of the clarity, or turbidity of the water.

pH: A measure of acidity, 7.0 being neutral.

Treatment Technique (TT): A required process intended to reduce the level of a contaminant in drinking water.

NA: Not Applicable

ND: Not Detected

Picocuries per liter (pCi/L): Measure of the natural rate of disintegration of radioactive contaminants in water.

Parts per billion (ppb): One part substance per billion parts water or microgram per liter (µg/L).

Parts per million: One part substance per million parts water or milligram per liter (mg/L).

Parts per trillion (ppt): One part substance per trillion parts water or nanograms per liter (ng/L).

Sources of Contaminants

The sources of drinking water (both tap water and bottled water) include rivers, lakes, streams, ponds, reservoirs, springs, and wells. As water travels over the surface of the land or through the ground, it dissolves naturally-occurring minerals and, in some cases, radioactive material, and can pick up substances resulting from the presence of animals or from human activity.

Contaminants That May be Present in Source Water:					
Microbes	such as viruses and bacteria may come which may occur through sewage treatment plants, domesticated animals, or wildlife.				
Inorganic Chemicals	such as toxic heavy metals and salts, which come from urban stormwater runoff, industrial waste discharges, oil and gas production, mining, or farming.				
Pesticides & Herbicides	which may come from a variety of sources such as agricultural or stormwater runoff, and residential uses.				
Organic Chemicals	including synthetic or volatile organic human-made compounds, such as dry-cleaning solvents, may occur due to due to disposal of untreated waste into septic systems or stormwater runoff.				
Radioactive Contaminants	which can be naturally occurring or man-made may occur through weathering rock, mining, and runoff.				

Special Health Information:

Some people may be more vulnerable to contaminants in drinking water than the general population. Those who are undergoing chemotherapy or living with HIV/AIDs, transplants, children and infants, elderly, and pregnant women can be at particular risk for infections. If you have special health care needs, please consider taking additional precautions with your drinking water and seek advice form a health care provider. For more information visit www.epa.gov/safewater/ healthcare/special.html.

Water Quality Results


- Central States and our Utility Operating Companies conduct extensive monitoring to determine if your water meets all water quality standards. The detections of our monitoring are reported in the following tables.
- Some unregulated substances are measured, but MCLs have not been established by the government. These contaminants are shown for your information.
- Regulated contaminants not listed in this table were not found in the treated water supply.

			ippiy.				
Microbiological	Collection Date	Positive	Violation (Y or N)	Unit	MCL	MCLG	Typical Source
No Detected Results were found in the	year 2021						
norganic Chemicals	Collection Date	Highest Test Result	Range of Sampled Results	Unit	MCL	MCLG	Typical Source
							Erosion of natural deposits; Discharge of
							drilling wastes; Discharge from metal
Barium	2/7/2019	0.0725	NA	mg/L	2	2	refineries
							Water additive which promotes strong
Fluoride	2/7/2019	0.98	NA	mg/L	4	4	teeth; Erosion of natural deposits
							Erosion of natural deposits; Discharges
S-1	2/7/2010	0.0000	N.A.		0.05	0.05	from mines, and refineries; Agricultural
Selenium	2/7/2019	0.0066	NA	mg/L	0.05	0.05	runoff
ead and Copper	Collection Date	90th Percentile	Samples Exceeding AL	Unit		AL .	Typical Source
	- Concount Date	Journ Groceruse	oampies Executing / L			-	Corrosion of household plumbing
							systems; Erosion of natural deposits;
Copper, Free	2018-2020	0.037	0	mg/L	1	3	Leaching from wood preservatives
				<u> </u>			Corrosion of household plumbing
Lead	2018-2020	0	0	mg/L	0.0	015	systems; Erosion of natural deposits
Nitrate/Nitrite	Collection Date	Highest Test Result	Range of Sampled Results	Unit	MCL	MCLG	Typical Source
							Erosion of natural deposits; Runoff fron
							fertilizer use; Leaching from septic tanks
Nitrate	11/10/2021	4.54	NA	mg/L	10	10	or sewage
							Erosion of natural deposits; Runoff fron
							fertilizer use; Leaching from septic tanks
Nitrate-Nitrite	1/14/2021	5.52	NA	mg/L	10	10	or sewage
			2 6 112 1				Total Common
Disinfectants	Collection Date	RAA 1.26	Range of Sampled Results	Unit	MCL 4	MCLG 4	Typical Source
Chlorine	2021	1.26	1.08-1.40	mg/L	4	4	Water additive used to control microbe
Disinfection Byproducts	Collection Date	Highest Test Result	Range of Sampled Results	Unit	MCL	MCLG	Typical Source
HAA5	7/9/2019	0.012	NA	mg/L	0.06	0.06	Byproduct of disinfection
ПНМ	7/9/2019	0.0419	NA	mg/L	0.08	0.08	Byproduct of disinfection
	Callestian Date	High art Took Doords	Dance of Complete Describe	l l m lh	MCI	MCLG	Timinal Carrian
Radionuclides Gross Alpha, Excl. & U	Collection Date 2021	Highest Test Result	Range of Sampled Results 5-12	Unit pci/L	MCL 15	15	Typical Source Erosion and decay of natural deposits
Combined Uranium	2021	22.2	19.5-22.2	μg/L	30	30	Erosion and decay of natural deposits Erosion and decay of natural deposits
Combined Granium Combined Radium (-226 & -228)	2021	3.4	19.5-22.2 NA	μg/L pci/L	5	5	Erosion and decay of natural deposits
Combined Naululli (-220 & -226)	1 2021	3.4	IVA	ı pti/t	1 3	, 3	Liosion and decay of flatural deposits
Synthetic Organic Chemicals	Collection Date	Highest Test Result	Range of Sampled Results	Unit	MCL	MCLG	Typical Source
No Detected Results were found in the	year 2021						
/olatile Organic Chemicals	Collection Date	Highest Test Result	Range of Sampled Results	Unit	MCL	MCLG	Typical Source
No Detected Results were found in the		.,					.,,,





No Violations Reported in 2021.



Lead

If present, elevated levels of lead can cause serious health problems, especially for pregnant women and young children. Lead in drinking water is primarily from materials and components associated with service lines and home plumbing. Cactus State is responsible for providing high quality drinking water but cannot control the variety of materials used in plumbing components. When your water has been sitting for several hours, you can minimize the potential for lead exposure by flushing your tap for 30 seconds to 2 minutes before using water for drinking or cooking. If you are concerned about lead in your water, you may wish to have your water tested. Information on lead in drinking water, testing methods, and steps you can take to minimize exposure is available from the Safe Drinking Water Hotline or at http://www.epa.gov/safewater/lead.

Reduce Your Exposure

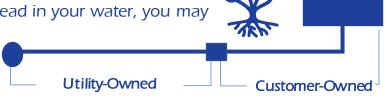








- 1. Run your water-Before drinking, flush your home's pipes by running the tap, taking a shower, doing laundry, or dishes. Residents should contact their water utility for recommendations about flushing times in their community.
- Using cold water-Use only cold water for drinking, cooking, and making baby formula. Boiling water does not remove lead from water.
- **3. Clean your aerator** Regularly clean your faucet's screen (aerator). Sediments, debris, and lead particles can collect in your aerator.
- 4. Use your filter properly-If you use a filter, make sure you can use a filter certified to remove lead. Know when to place the filter. Using the cartridge after it has expired can make it less effective at removing lead. Do not run hot water through the filter.
- **5.** Have a licensed plumber check your plumbing for lead. If you live in an older home, or are concerned about lead in your water, you may wish to have your water tested.



How to Participate

Protecting drinking water at its source is an important part of the process to treat and deliver high quality water. It takes a community effort to protect shared resources. This includes utilities, businesses, residents, government and non-profit organizations.

WATER INFORMATION SOURCES:

Central States Water Resources (CSWR)
https://www.centralstateswaterresources.com/contact-us/

Texas Commission on Environmental Quality (TCEQ) www.tceq.texas.gov

United States Environmental Protection Agency (USEPA) www.epa.gov/safewater

Safe Drinking Water Hotline (800) 426-4791

Centers for Disease Control and Prevention www.cdc.gov

American Water Works Association www.drinktap.org

Water Quality Association www.wqa.org

National Library of Medicine/National Institute of Health www.nlm.nih.gov/medlineplus/drinkingwater.html

WHAT CAN YOU DO?



Properly dispose of pharmaceuticals, household chemicals, oils and paints.



Clean up heating or fuel tank leaks with cat litter. Sweep material and seal in bag. Check with local facility for disposal.



Clean up after your pets and limit the use of fertilizers and pesticides.



Take part in watershed activities or volunteer outreach programs.